

MARK



User benefits

The perfect performance for your needs

- High efficiency screw element
- All COMPACT screw compressors are equipped with air ends designed for continuous duty and hard working conditions
- Up to 35 % less energy consumption compared to piston technology.
- Pressure stability and no pulsations
- Low noise level
- Great reliability

Save space and keep the benefits

- Complete and compact unit
- Small footprint
- Receiver mounted
- Integrated dryer (option)
- Optimized design

Instinctive and easy to use

- Basic control panel (on/off and hours counter)
- Independent command for dryer
- Easy visualization of pressure inside the vessel

Simple and low cost maintenance

- No wearing parts
- Trouble-free operation
- Easy access to all service components
- Quick access to belts, air filters and oil filters
- External oil level check
- Smart maintenance kits settled in hours to facilitate your use and no need to buy several separate components
- Long maintenance intervals to further help you decrease your costs

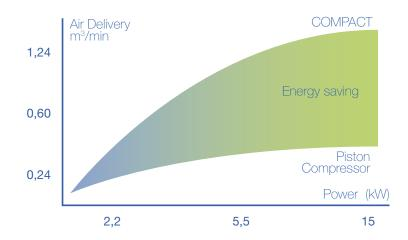
>>> COMPACT MSL Range

The MSL combines the simplicity and cost effectiveness of a piston with the durability, technology and energy efficiency of a screw compressor. For those who want the best of both worlds, the COMPACT range offers the perfect choice.



Energy efficiency comes with technology

The COMPACT screw compressors are up to 35% more energy efficient than an equivalent power sized Piston compressor. The COMPACT is also designed to work continuously if needed, this allows you to get 100% performance, 24 hours a day from your equipment without fearing a single failure.



>>> Optional and standard features

	MSL 2,2-7,5	MSL 11-15
Wooden crate packaging	V	V
Wheel kit	✓	v
Refrigerant dryer	All models available	with or without dryer
Different vessel sizes	Standard: 200L & 270L	Standard: 270L & 500L

SMART TECHNICAL ADVANTAGES



CONSTANT PRESSURE





REDUCED POWER CONSUMPTION

Thanks to the screw technology, the COMPACT compressor consumes up to





EASY MAINTENANCE







Simple and cost efficient operation and maintenance

>>> COMPACT MSL

>>> Tank Mounted

Particularly recommended for new or stand-alone installations where there is a continuous need of compressed air with low noise level compared to piston.

The unit consists of an electrocompressor installed on a fixed 200 - 270 litre tank up to 7,5 kW and 270 - 500 litre tank for 11 and 15 kW.





>>> Dry Version

Especially recommended for installations with compressed air demand on a low dew point.

The compression unit is made of an electrocompressor, tank and refrigerating dryer with gas R134a with indicator of the Dew Point and condensate drain.



Compact and complete.

L Wide power range and many pressure variants.

A complete solution for your air demand.

L Plug and play. Easy to use.



MSL 2,2 - 7,5 kW • 3 - 10HP

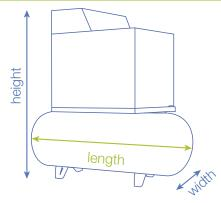


>>> Technical data

	Installed M	nstalled Motor Power Capacit		ity FAD		Noise Level			nt (KG)				
Model	•		3	=		•	Tank Mounted		Tank Mounted + Dryer				
	kW	hp	l/min	cfm	BAR	dB(A)	200lt	270lt	200lt	270lt			
MSL 2.2	0.0	0.0	0.0	2,2	3	297	10	8	72	121	134	147	160
WISL 2.2	2,2	S	220	8	10	12	121	104	147	100			
MSL 3	2	3	4	350	12	8	73	127	140	153	166		
MOL 0	G	4	280	10	10	73	121	1+0	100	100			
MSL 4	4	5,5	495	17	8	74	128	141	154	167			
WISL 4	4	5,5	415	15	10	14							
MSL 5.5	F	5,5 7,5	641	23	8	76	130	143	156	169			
MSL 5.5	5,5		557	20	10								
MSL 7.5	7,5 10	948	33	8	75	186	199	213	226				
WIGE 7.0	7,0	7,0 10	802	28	10	10	100	199	213	220			

>>> Dimensions

	DIMENSIONS						
Model	length width height mm mm mm						
200L 200L + dryer	1440	610	1250				
270L 270L + dryer	1550	610	1320				



MSL 11 - 15 kW • 15 - 20HP

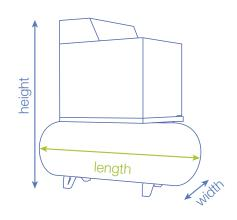
>>> Technical data

	Installed N	Motor Power	Capac	ity FAD	Working Pressure	Noise Level	Weight (KG)			
Model			3	<u></u>		Tank Mounted Tank Mounted + Dryer		Tank Mounted		
	kW	hp	l/min	cfm	BAR	dB(A)	270lt	500lt	270lt	500lt
			1408	50	8		245	268	245	307
MSL 11	11	15	1265	45	10	76	240	200	240	307
			1034	37	13*			300		339
			1631	58	8	78	260	283	260	200
MSL 15	15	15 20	1473	52	10					322
			1224	43	13*			315		354

^{*} not available for 270 lt tank

>>> Dimensions

	DIMENSIONS						
Model	length mm	height mm					
270L 270L + dryer	1550	610	1320				
500L 500L + dryer	1935	640	1475				






Oil-injected Screw compressors, belt driven COMPACT MSL range




- A higher final product quality and a strong technology you can trust
- Choosing for our high performance compressor offers you a strong partnership
- Our products are simple, easy to use and offer high reliability
- Service and aftermarket are guaranteed
- Original Parts and Services
- Dealers are always nearby and have strong availability

Increase your profit and improve the productivity of your company



Contact your local Mark representative now!



ORIGINAL PART

